

Welcome and opening remarks by the Chairman and members of the Board of Directors

Agenda Item #1

November 30, 2016

Opportunity for Public Comment

Agenda Item #2

November 30, 2016

Regular Items

Agenda Items #3-8

November 30, 2016

Approve the minutes for the October 26, 2016 Regular Board Meeting

Agenda Item #3

Geoff Petrov

November 30, 2016

Accept the financial statements for October 2016

Agenda Item #4

Mary Temple

November 30, 2016

Add the 290 East Phase III project to the Mobility Authority Turnpike System

Agenda Item #5

Bill Chapman, Chief Financial Officer


November 30, 2016

Discuss and take appropriate action on an application for Qualified Energy Conservation Bond allocation for Park and Ride facilities

Agenda Item #6

Jeff Dailey, Deputy Executive Director Bill Chapman, Chief Financial Officer

November 30, 2016





- CAMPO, CapMetro, and CTRMA are working together on a coordinated approach to regional Park and Ride planning and implementation.
- CTRMA Board approved a Park and Ride Memorandum of Agreement July, 2016.
- Bi-weekly coordination meetings are on-going.
- Potential sites have been identified.
- *Qualified Energy Conservation Bonds (QECB)* is a potential funding mechanism available to facilitate the design and implementation.

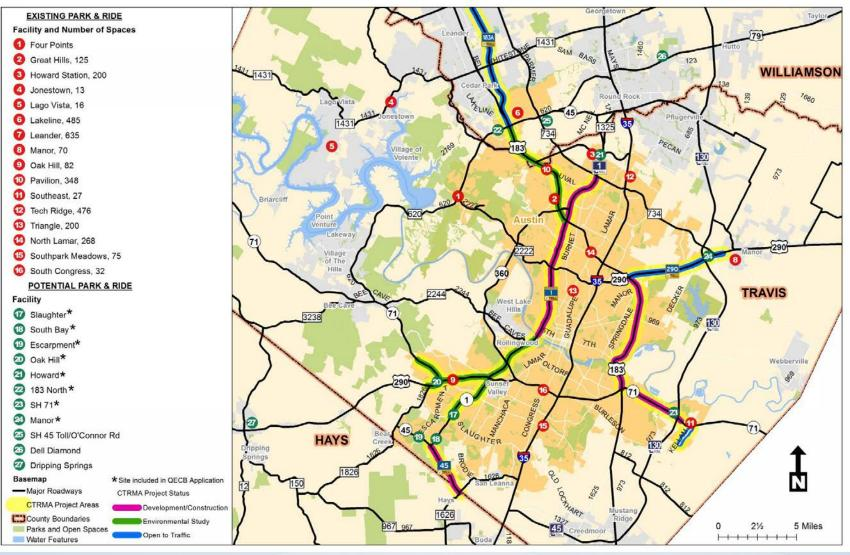
CTRMA and Park and Ride Benefits

• Park and Ride Facilities coupled with Express Bus service will:

- Improve mobility
- Increase person throughput
- Reduce traffic congestion
- Enhance reliable travel times for buses
- Georgia State Road and Tollway Authority / Regional Transportation Authority – Express Buses:
 - Comprise only 2% of the vehicles
 - Carry more than 26% of the people

Park and Ride Study Locations





Park and Sites - Potential for QECB

- Conceptual cost estimates
- Sites / layouts to be further refined
- Allocations can be updated and moved as needed

Map ID	Site Location	Estimated Cost
17	South MoPac / Slaughter	\$ 8.0 M
18	South MoPac / South Bay	\$ 2.3 M
19	South MoPac / Escarpment	\$ 2.0 M
20	Oak Hill Parkway	\$17.0 M
21	Howard Lane / MoPac	\$12.3 M
22	183 North / RM 620	\$ 8.4 M
23	SH 71 / SH 130	\$12.6 M
24	US 290 near Manor	\$ 9.7 M
	\$72.3 M	

QECB Allocations					
Travis County	\$2,568,900				
Williamson County	\$3,773,122				
City of Austin	\$7,865,291				
Statewide	~\$38,000,000				
Total	~\$52,207,313				

QECB - Overview



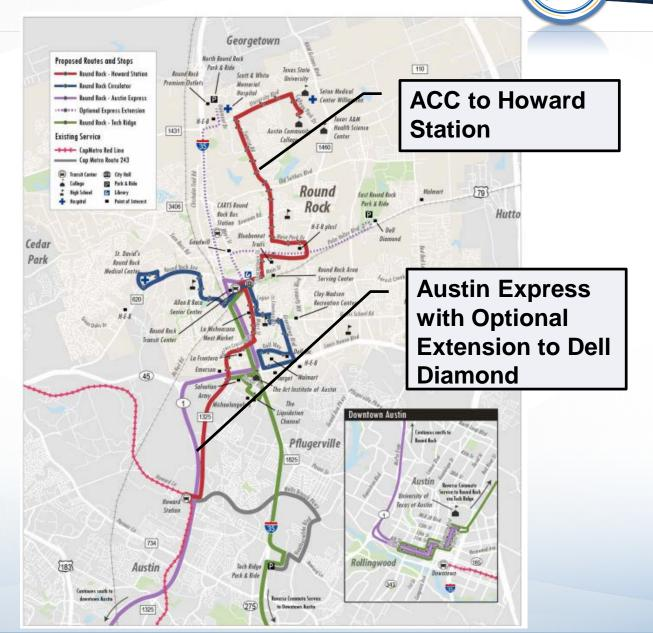
- Authorized through the Energy Improvement and Extension Act.
- "Qualified Conservation Purposes" includes certain mass commuting projects (e.g. Park and Ride Facilities).
- CTRMA to approach Travis County, Williamson County, and City of Austin to request remaining QECB allocations. Combined with Statewide allocations, over \$52,000,000 is available.
- Texas Bond Review Board
 - Submit application
 - CTRMA Board resolution
 - Travis County, Williamson County, and City of Austin to submit resolution to waive their existing QECB allocation to CTRMA
- Next step would authorize finalizing application.

Next Steps

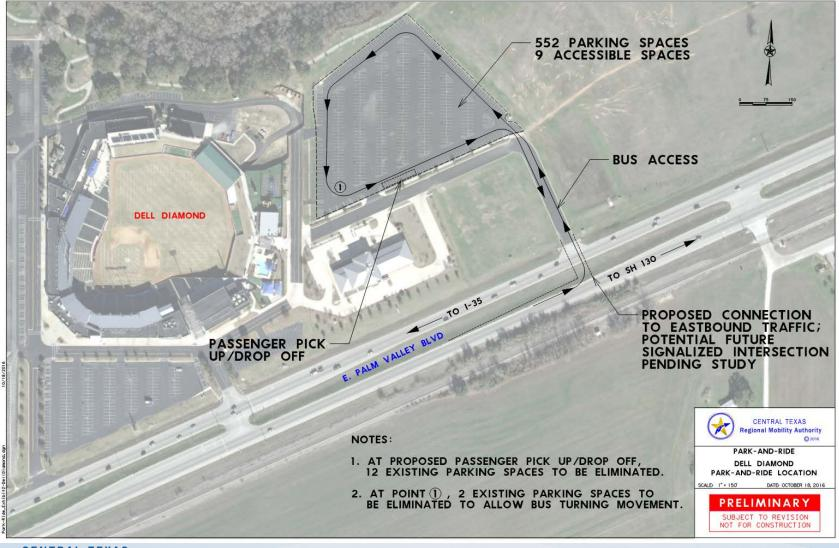
- Complete QECB Application Process
- Continue Planning Process with CapMetro / CAMPO
- Refine Park and Ride Locations, Layout and Priorities
- CTRMA parameters resolution to be considered by Board upon approval of the reallocated / "pooled" QECB authority

City of Round Rock Transit Master Plan

- City of Round Rock developed a Transit Master Plan to provide a blueprint for improving local mobility and regional connectivity
- Service recommendations include an initial phase of bus routes that utilize the MoPac Express Lanes
- Master plan currently in implementation phase for proposed routes



Dell Diamond Park and Ride



Approve Work Authorization No. 5 with Parsons Brinckerhoff, Inc. for general engineering consultant services related to the 183A Phase III Project

Agenda Item #7

Justin Word, P.E., Director of Engineering

November 30, 2016

Approve a legislative program for issues and proposals affecting the Mobility Authority in the 85th Texas Legislature

Agenda Item #8

Geoff Petrov, General Council

November 30, 2016

Briefings and Reports

Agenda Items #9-11

November 30, 2016

Monthly briefing on the MoPac Improvement Project

Agenda Item #9

Steve Pustelnyk, Director of Community Relations

November 30, 2016

Express Lane Performance

EXPRESS





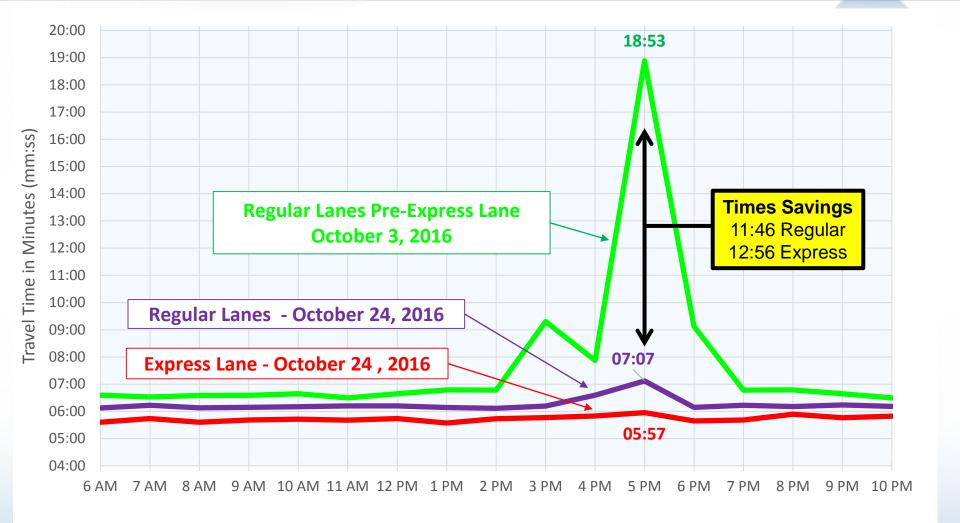
27% increase in Express Lane Traffic Since Opening

Date		Total Transactions	Highest hour	Maximum Rate
10/17/16	Mon	1,924	582	\$ 0.39
10/18/16	Tue	2,613	763	\$ 0.51
10/19/16	Wed	3,006	854	\$ 0.51
10/20/16	Thu	3,149	867	\$ 0.53
10/21/16	Fri	3,053	833	\$ 0.43
10/24/16	Mon	2,643	785	\$ 0.51
10/25/16	Tue	2,911	863	\$ 0.51
10/26/16	Wed	2,925	867	\$ 0.51
10/27/16	Thu	3,166	913	\$ 0.57
10/28/16	Fri	3,977	881	\$ 0.57
10/31/16	Mon	2,939	939	\$ 0.53
11/01/16	Tue	4,688	1,388	\$ 0.75
11/02/16	Wed	3,320	945	\$ 0.53
11/03/16	Thu	4,314	1,077	\$ 0.54
11/04/16	Fri	3,654	978	\$ 0.57
11/07/16	Mon	3,196	982	\$ 0.49
11/08/16	Tue	3,808	1,055	\$ 0.53
11/09/16	Wed	4,093	1,177	\$ 0.53
Average Weekday		3,299	931	\$ 0.53

Frequency of Express Lane Use

Weekdays					
	Valid Tags	Plates	Total		
Total Transactions:	32,128	14,420	46,548		
Unique Vehicles:	14,849	7,692	22,541		
1 day	64%	71%	67%		
2 days	14%	13%	13%		
3 days	6%	5%	6%		
4 days	4%	3%	4%		
5 days	3%	2%	2%		

Greatest Travel Time Savings



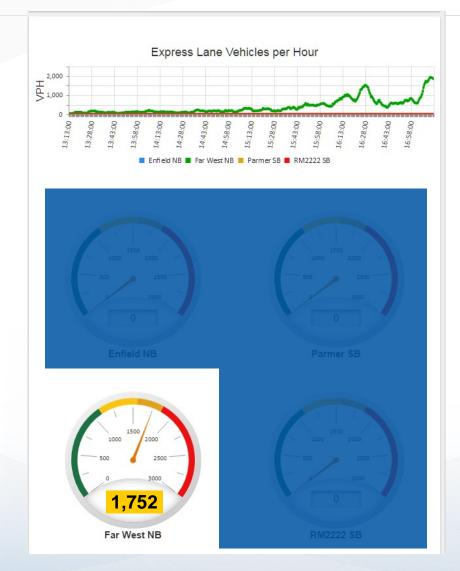
Case Study – Tuesday, November 1



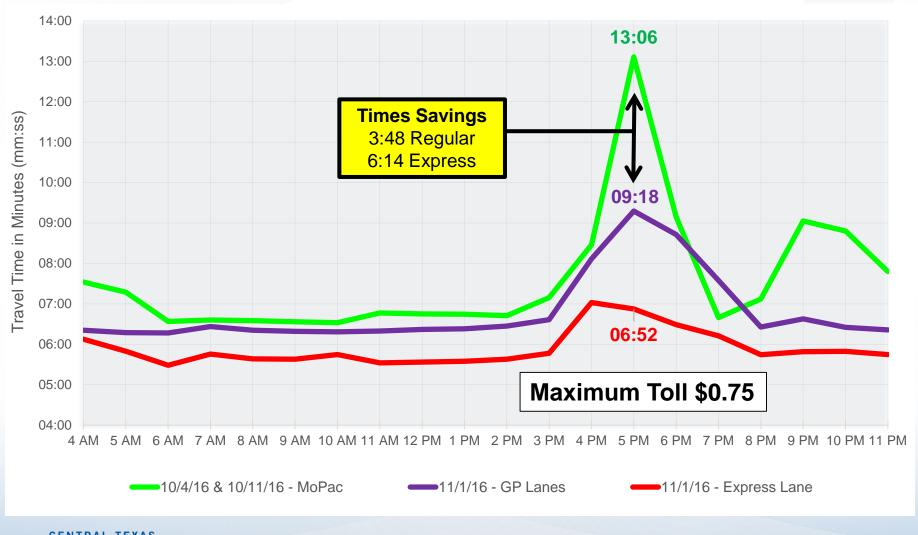


Most Vehicles Per Hour – Tuesday November 1






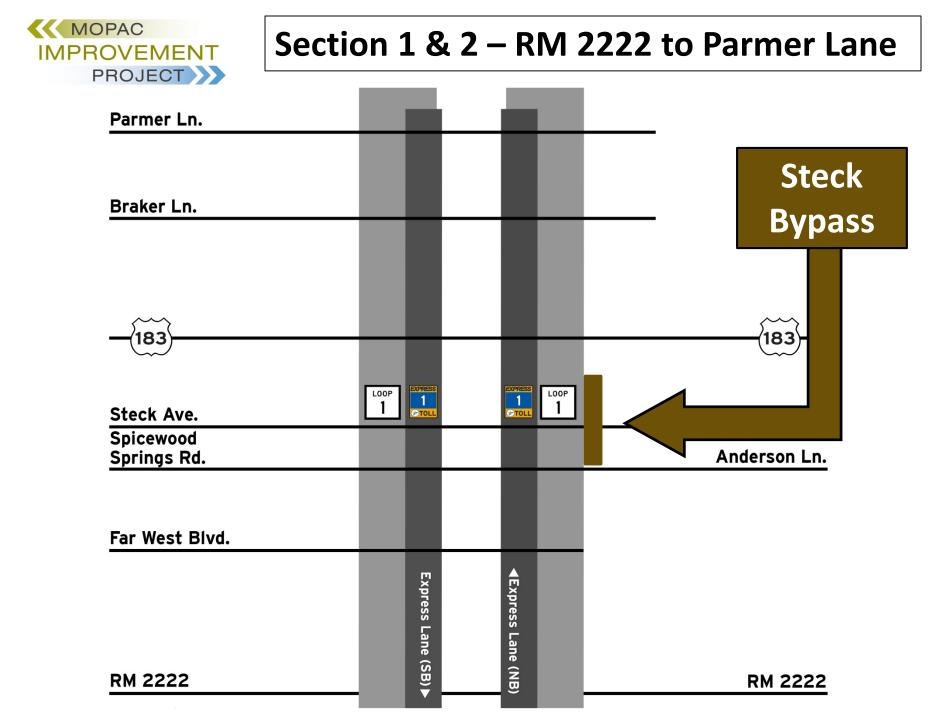
Travel Time Comparison – Tuesday November 1



Construction Progress

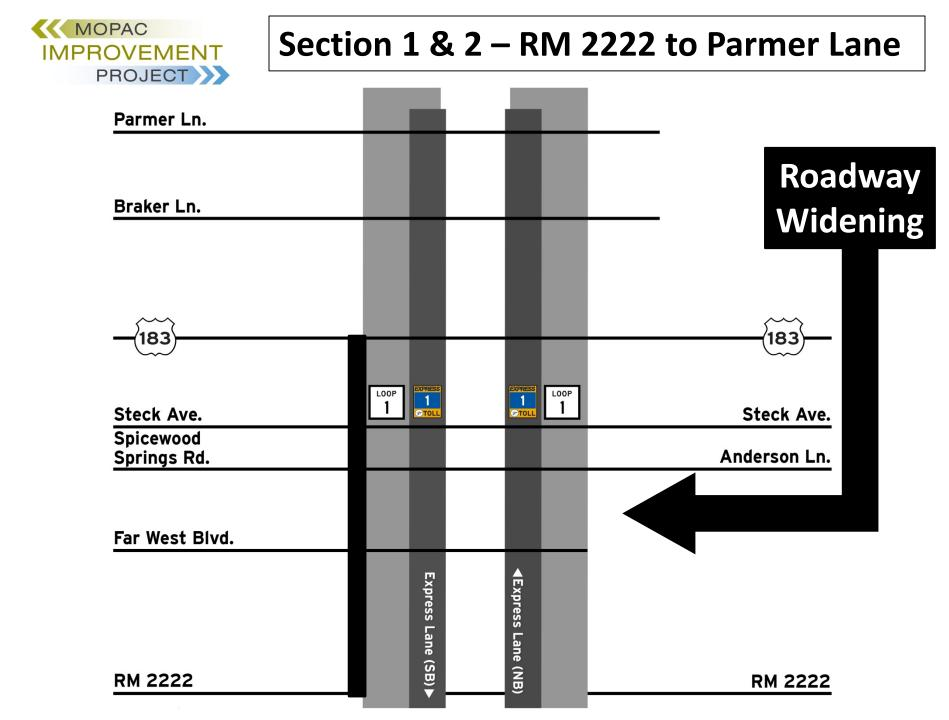
MOPAC IMPROVEMENT PROJECT





Steck Bypass

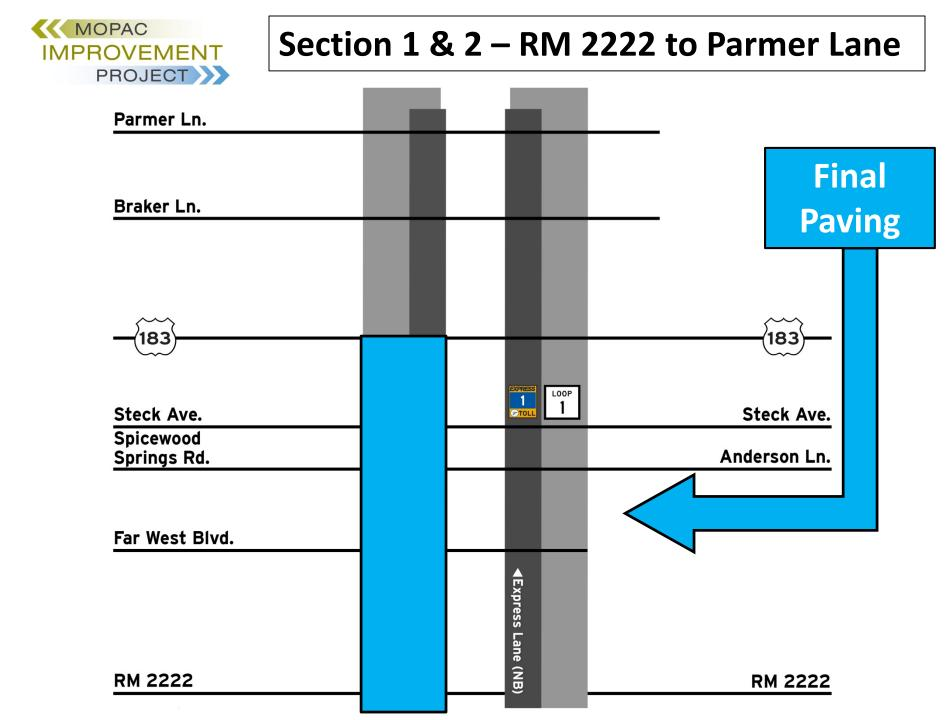
0



Roadway Widening

LOOP

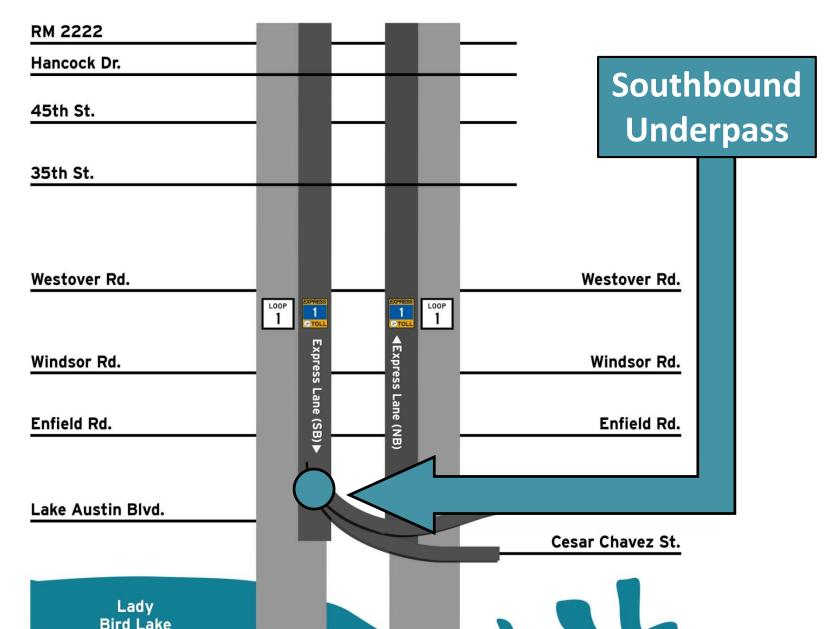
115







Section 3 & 4 – Cesar Chavez to RM 2222

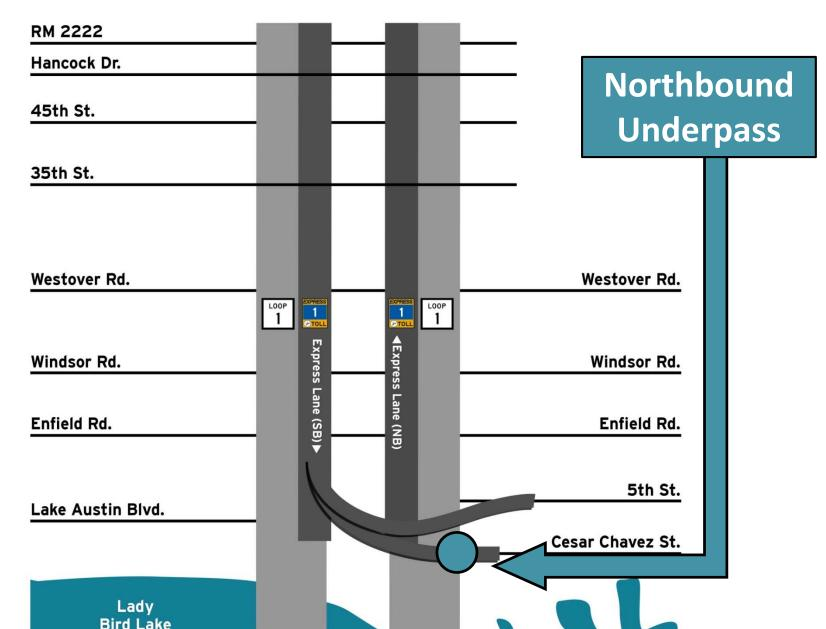


Southbound Underpass

ALL BARA

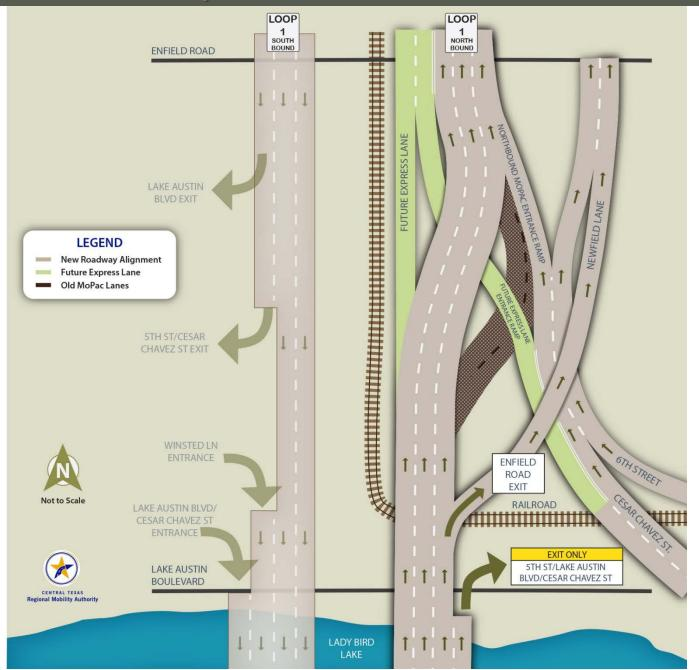


Section 3 & 4 – Cesar Chavez to RM 2222



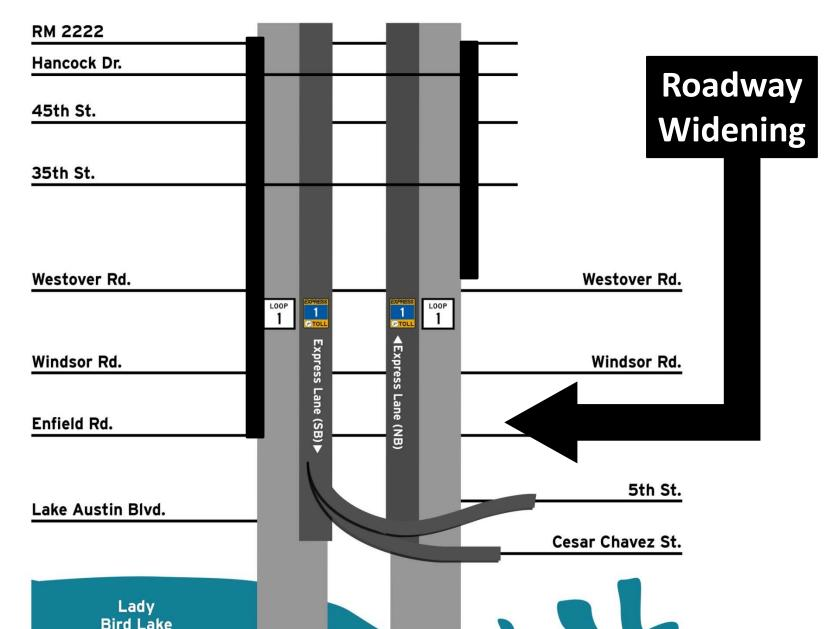
Northbound Underpass

Final Northbound Express Lane Entrance at Cesar Chavez Street





Section 3 & 4 – Cesar Chavez to RM 2222



Roadway Widening

Roadway Widening

100

450J

LANE

13:55

LANE

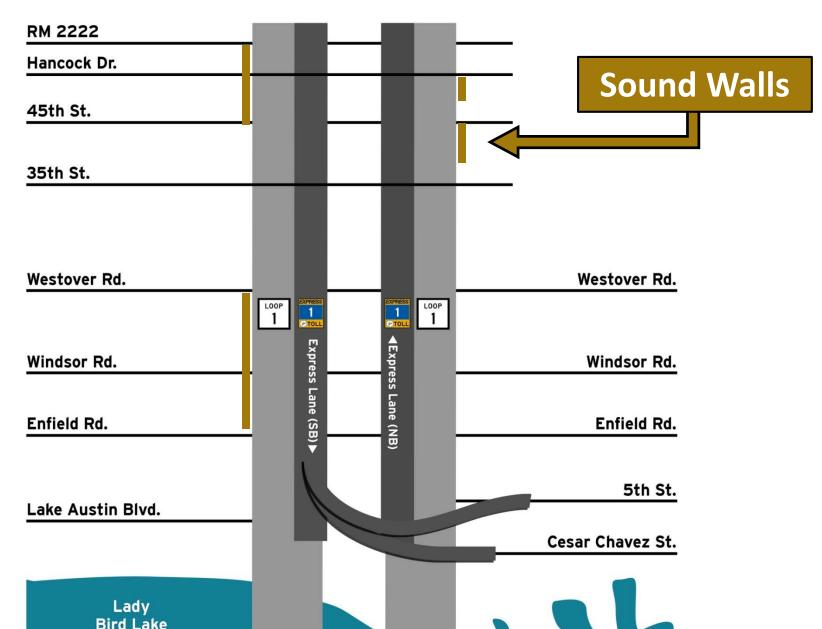
=

Roadway Widening

Zipper Barrier

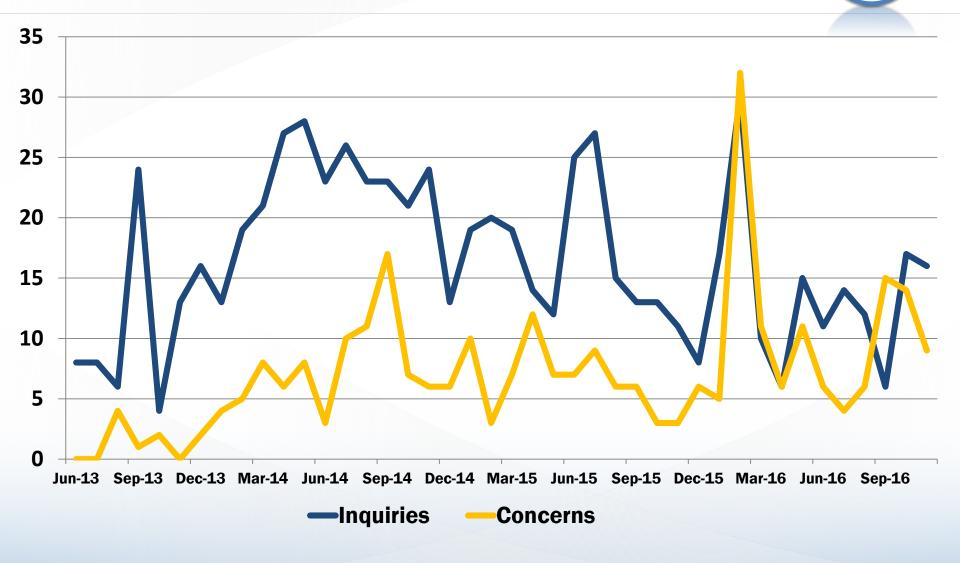


Section 3 & 4 – Cesar Chavez to RM 2222



Sound Walls

Customer Contact Trends



Project Milestones

- Northbound Express Lane Opening
 - Completed October 15th
- Southbound Undercrossing Traffic Switch
 - Completed November 5th
- Northbound Undercrossing Traffic Switch
 - Phase One Completed November 25th
 - Phase Two Anticipated Weekend of December 2nd
- Completion of North End of Project
 - Final southbound paving US 183 to RM 2222 December 2016
- All Express Lanes Open
 - First half of 2017 per latest CH2M schedule



Monthly briefing on the 183 South Project; City of Austin water/wastewater permitting status

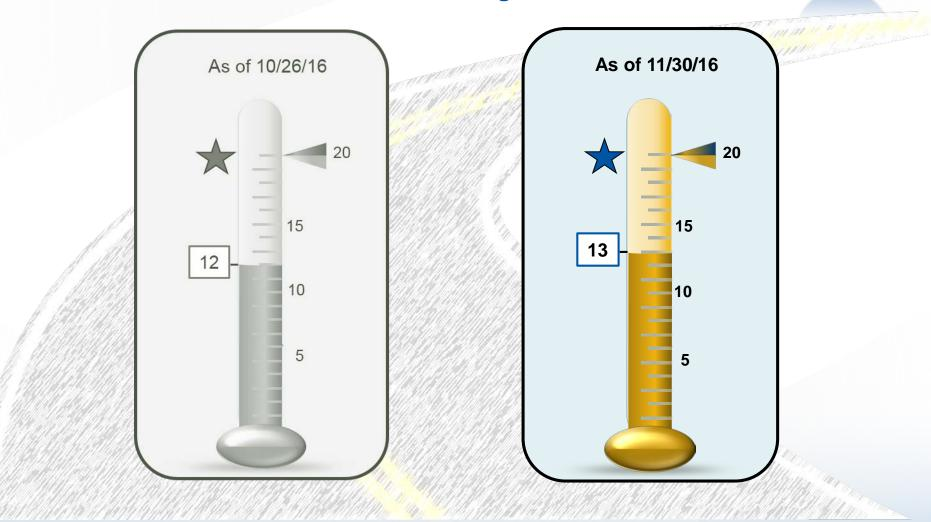
Agenda Item #10

Justin Word, P.E., Director of Engineering

November 30, 2016

City of Austin Water and Wastewater Construction

Permitted Packages



Questions, Comments?

Executive Director's Report A. Discussion regarding the development of the Mokan right-of-way

Agenda Item #11A

Mike Heiligenstein, Executive Director

November 30, 2016

Executive Director's Report B. Introduction of new employee

Agenda Item #11B

Mike Heiligenstein, Executive Director

November 30, 2016

Executive Session

Agenda Items #12-14

November 30, 2016

Reconvene in Open Session

November 30, 2016

Adjourn Meeting

Agenda Item #15

November 30, 2016

