


Welcome newly appointed Board Member and administer the oath of office

Agenda Item #1


February 22, 2017



Welcome and opening remarks by the Chairman and members of the Board of Directors

Agenda Item #2

February 22, 2017



Opportunity for public comment

Agenda Item #3


February 22, 2017



Consent Agenda

Agenda Items #4-7

February 22, 2017




Regional Mobility Authority

Regular Items

Agenda Items #8-14

February 22, 2017




Regional Mobility Authority

Discuss and consider the election of a Vice Chairman

Agenda Item #8

Ray Wilkerson, Chairman of the Board of Directors

February 22, 2017




Discuss and consider the election of a Treasurer

Agenda Item #9

Ray Wilkerson, Chairman of the Board of Directors

February 22, 2017




Approve the minutes for the January 25, 2017 Regular Board Meeting

Agenda Item #10

Geoff Petrov, General Counsel

February 22, 2017




Accept the financial statements for January 2017

Agenda Item #11

Mary Temple, Controller

February 22, 2017




Add the SH 71 Project to the Mobility Turnpike System

Agenda Item #12

Bill Chapman, Chief Financial Officer

February 22, 2017




Briefing on the Mobility Authority's projected cash flow

Agenda Item #13

Bill Chapman, Chief Financial Officer

February 22, 2017



Strategic Financial Plan



Description of Services

KPMG agrees to perform the services necessary to create a Strategic Financial Plan, which will include development of a financial model that will consider various data inputs and other information related to cash flow and financial assumptions to asses future project funding capacity, potential phasing of projects based on optimal financial structures, and project funding and development alternatives. Specific actions to be undertaken by KPMG include, but are not limited to, the tasks described on Attachment "A". The Mobility Authority acknowledges that in connection with the performance under this agreement, KPMG has no minimum subcontracting requirements or goal for Small Business Enterprises.

General Fund Analysis


		Transfers from	General Fund	TxDOT Grant	Operating	Total
		Revenue Fund	Balance	Balance	Balance	_
	2017 January	\$1,177,654.14	\$46,406,883.91	\$9,556,739.48	\$2,902,061.04	\$58,865,684.43
	2017 February	\$2,018,112.12		\$9,547,117.18	\$2,715,746.57	\$60,883,796.55
	2017 March	\$1,515,454.87		\$9,547,117.18	\$2,715,746.57	\$62,399,251.42
	2017 April	\$1,515,454.87		\$9,547,117.18	\$2,715,746.57	\$63,914,706.30
	2017 May	\$1,515,454.87		\$9,547,117.18	\$2,715,746.57	\$65,430,161.17
	2017 June	\$1,515,454.87		\$9,547,117.18	\$2,715,746.57	\$66,945,616.04
	2017 July	\$1,515,454.87		\$9,547,117.18	\$2,715,746.57	\$68,461,070.91
	2017 August	\$1,515,454.87		\$9,547,117.18	\$2,715,746.57	\$69,976,525.79
	2017 September	\$1,515,454.87		\$9,547,117.18	\$2,715,746.57	\$71,491,980.66
	2017 October	\$1,515,454.87		\$9,547,117.18	\$2,715,746.57	\$73,007,435.53
	2017 November	\$1,515,454.87		\$9,547,117.18	\$2,715,746.57	\$74,522,890.40
	2017 December	\$1,515,454.87		\$9,547,117.18	\$2,715,746.57	\$76,038,345.28
	2018 January	\$1,391,193.01		\$9,547,117.18	\$2,715,746.57	\$77,429,538.29
	2018 February	\$1,358,071.17		\$9,547,117.18	\$2,715,746.57	\$78,787,609.46
	2018 March	\$1,358,071.17		\$9,547,117.18	\$2,715,746.57	\$80,145,680.62
	2018 April	\$1,358,071.17		\$9,547,117.18	\$2,715,746.57	\$81,503,751.79
	2018 May	\$1,358,071.17		\$9,547,117.18	\$2,715,746.57	\$82,861,822.95
	2018 June	\$1,358,071.17		\$9,547,117.18	\$2,715,746.57	\$84,219,894.12
	2018 July	\$1,358,071.17		\$9,547,117.18	\$2,715,746.57	\$85,577,965.28
	2018 August	\$1,358,071.17		\$9,547,117.18	\$2,715,746.57	\$86,936,036.45
	2018 September	\$1,358,071.17		\$9,547,117.18	\$2,715,746.57	\$88,294,107.61
	2018 October	\$1,358,071.17		\$9,547,117.18	\$2,715,746.57	\$89,652,178.78
ri	2018 November	\$1,358,071.17		\$9,547,117.18	\$2,715,746.57	\$91,010,249.94
	2018 December	\$1,358,071.17		\$9,547,117.18	\$2,715,746.57	\$92,368,321.11

Approve a Master Interlocal Agreement and Work Authorization No. 1 with the Texas Transportation Institute

Agenda Item #14

Tim Reilly, Director of Operations

February 22, 2017



Briefings and Reports

Agenda Items #15-16

February 22, 2017




Regional Mobility Authority

Monthly briefing on the MoPac Improvement Project

Agenda Item #15

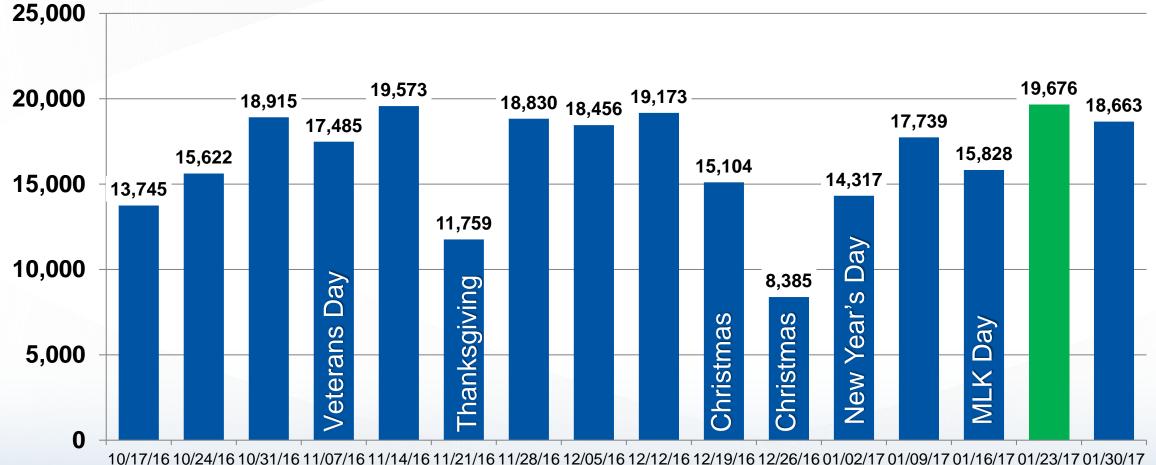
Steve Pustelnyk, Director of Community Relations

February 22, 2017




Express Lane Performance



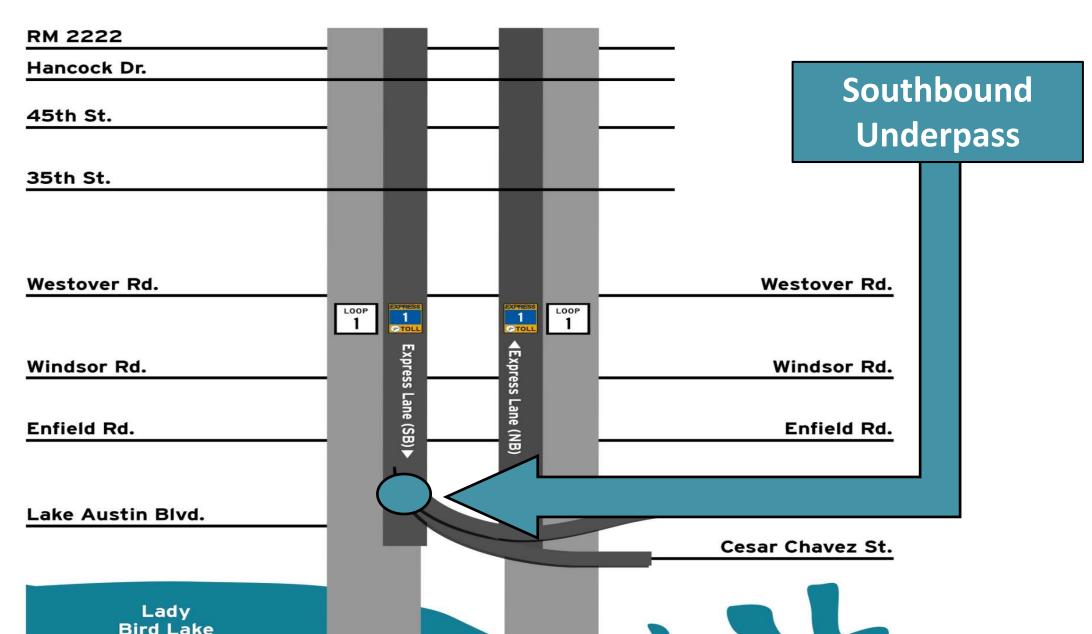


Construction Progress



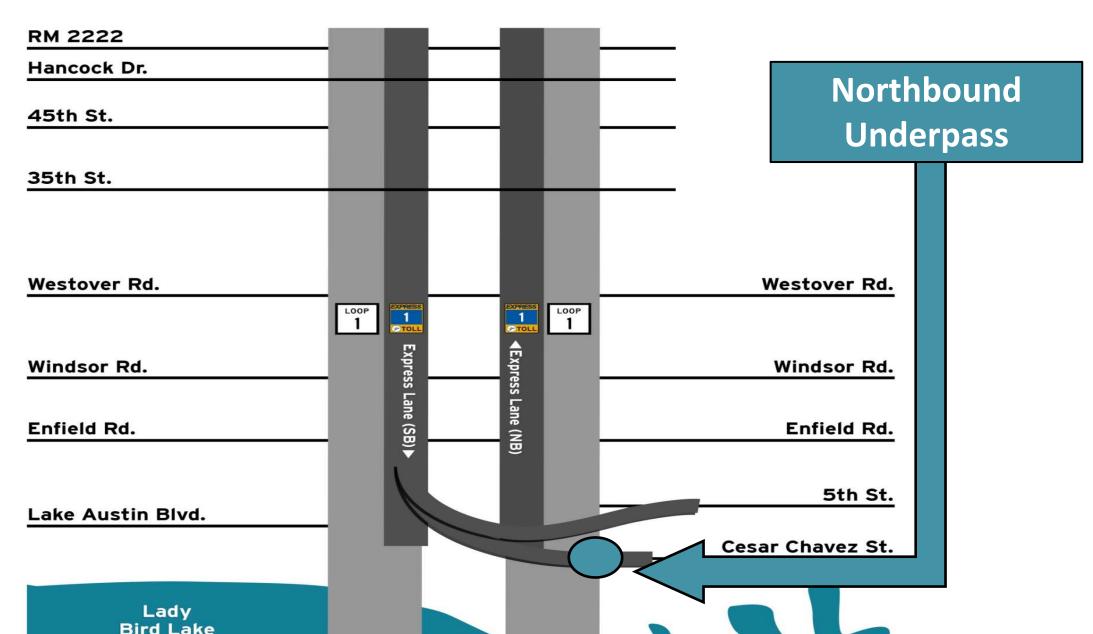






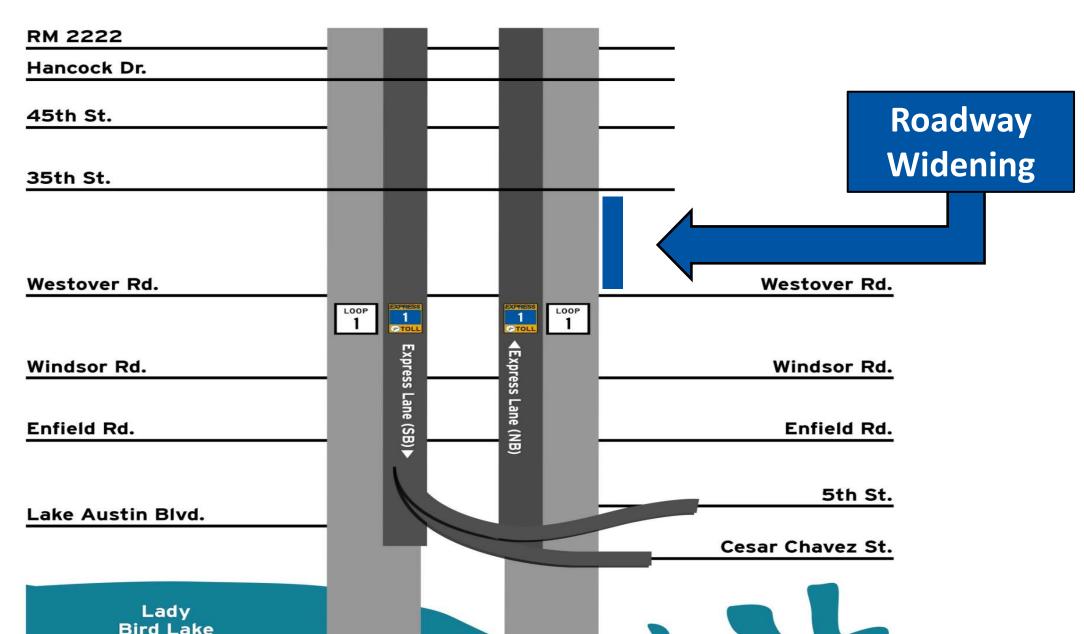






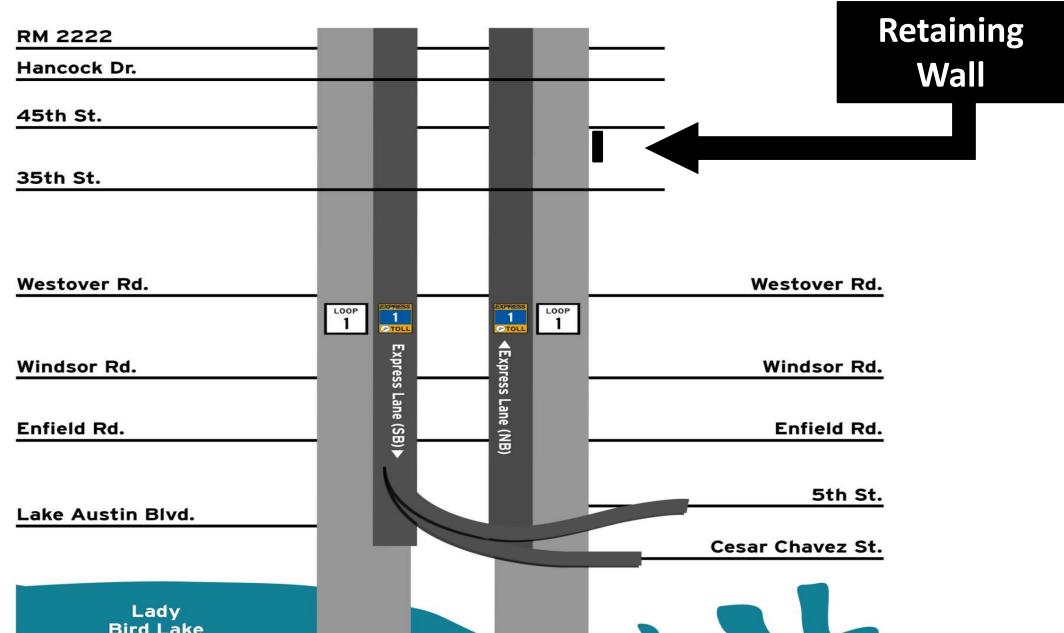






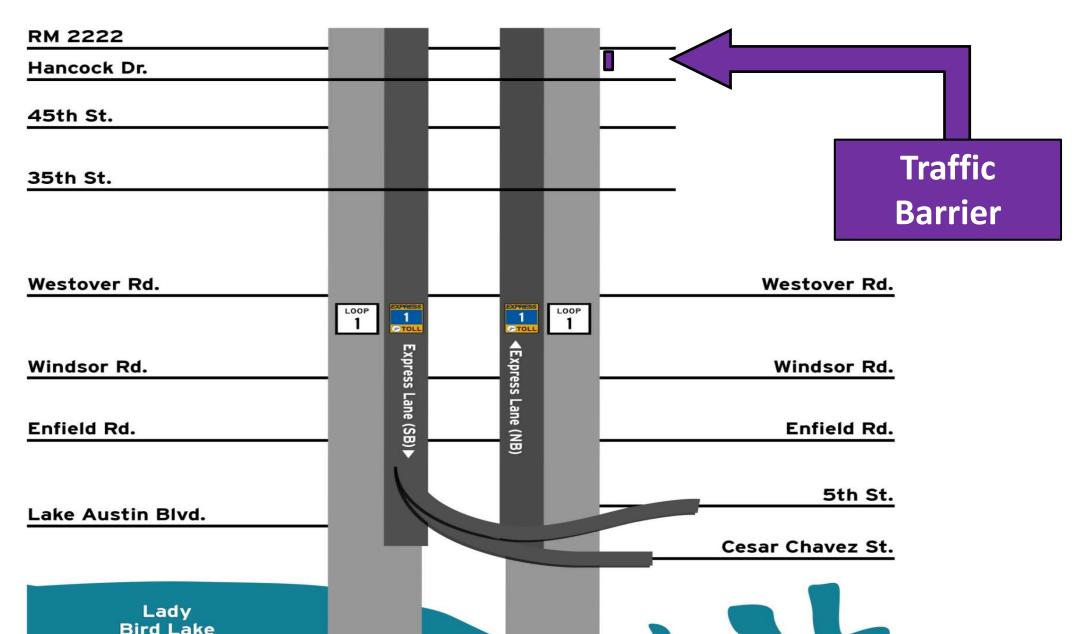






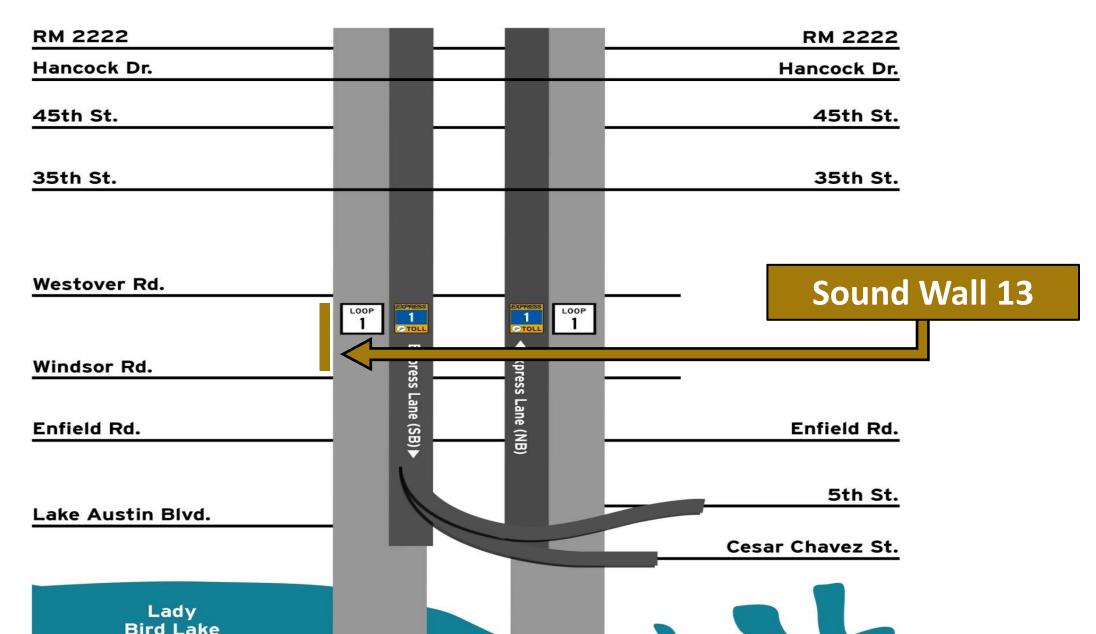








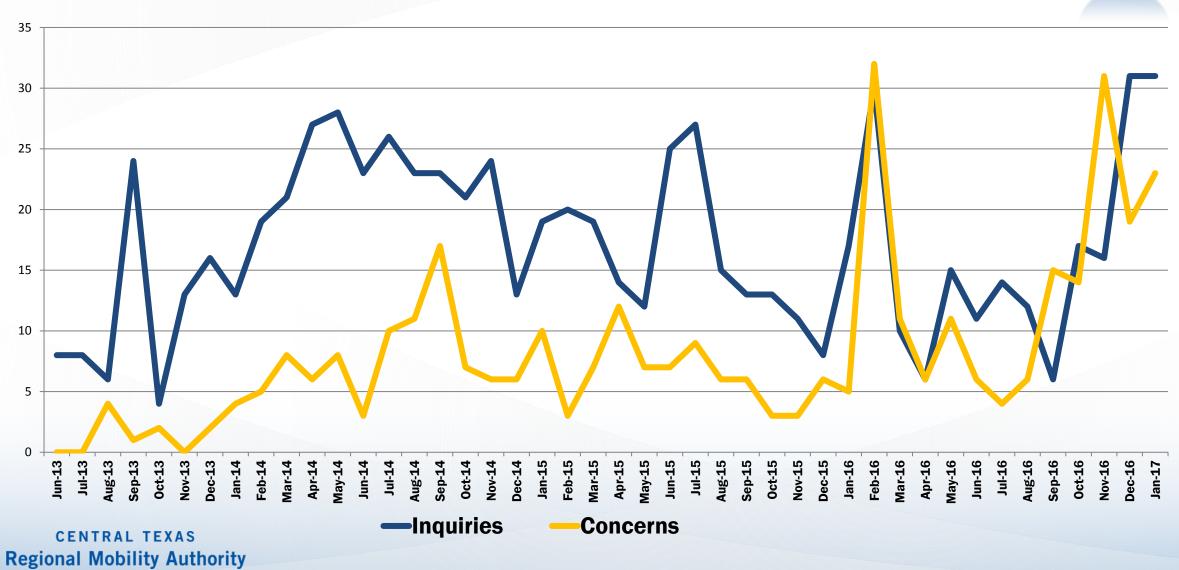






Customer Contact Trends





Upcoming Milestones



March 2017

- Traffic shift to final alignment southbound between US 183 and RM 2222
- Friction course paving southbound between US 183 and RM 2222
- Reopening of northbound exit ramp to RM 2222
- Sealing/painting of downtown interchange complete

April 2017


- Reopening of northbound auxiliary lane between 35th Street and 45th Street
- Completion of northbound and southbound under crossings
- Completion of roadway widening northbound from Lady Bird Lake to RM 2222

Executive Director's Report A. Texas 85th Legislature Update

Agenda Item #16A

Mike Heiligenstein, Executive Director

February 22, 2017




Executive Director's Report B. Update on Change Orders

Agenda Item #16B

Justin Word, P.E., Director of Engineering

February 22, 2017





CHANGE ORDER EVALUATION



\$32,650,000

	EXECUTE	O CONTRACT VALUE	\$581,545,700
	CURRENT	CONTRACT VALUE	\$579,883,834
EXECUTED CHANGE ORDERS	CO#1	City of Austin ILA Adjustment	(\$2,779,934)
	CO#2	Addition of Coping to Soil Nail Walls	\$742,385
	CO#4	Greenroads Implementation	\$362,280
		Others Less than \$300,000 (2)	\$13,403
		Subtotal	(\$1,661,866)
CHANGE ORDERS IN NEGOTIATIONS &			\$16,870,000
POTENTIAL CONTRACTUAL OBLIGATIONS			
	TOTAL PO	TENTIAL OBLIGATIONS	\$15,210,000
	TOTAL PR	OJECT CONTINGENCY	\$47,860,000

REMAINING PROJECT CONTINGENCY



CHANGE ORDER EVALUATION



	EXECUTED CONTRACT VALUE	\$75,103,623
	CURRENT CONTRACT VALUE	\$75,103,623
EXECUTED CHANGE ORDERS	None To Date	\$0
CHANGE ORDERS IN NEGOTIATIONS &		\$4,310,000
POTENTIAL CONTRACTUAL OBLIGATIONS		_
· · · · · · · · · · · · · · · · · · ·	•	

TOTAL POTENTIAL OBLIGATIONS	\$4,310,000
TOTAL PROJECT CONTINGENCY	\$7,520,000
REMAINING PROJECT CONTINGENCY	\$3,210,000



CHANGE ORDER EVALUATION

EXECUTED CONTRACT VALUE	\$136,632,100
CURRENT CONTRACT VALUE	\$143,597,490

EXECUTED CHANGE ORDERS	CO#001B	5th & Cesar Chavez SB Reconfig (Construction)	\$593,031
	CO#05B	FM 2222 Bridge NB Ret Wall Abutment Repair (Construction)	\$850,000
	CO#07	FM 2222 Exit Storage Lane	\$426,000
	CO#08C	Refuge Area: Added Shoulder Adjustment Soundwall #1	\$2,508,548
	CO#09	Westover SB Entrance Ramp Repairs	\$450,000
	CO#12	Barrier Rail Opaque Seal	\$542,419
	CO#17	Bike and Ped Improvements at Far West Blvd Bridge/FM 2222	\$971,889
		Total of Others Less than \$300,000 (20)	\$623,504
		Subtotal Subtotal	\$6,965,390

CHANGE ORDERS IN NEGOTIATIONS &	
POTENTIAL CONTRACTUAL OBLIGATIONS	

\$ 43,080,000

TOTAL POTENTIAL OBLIGATIONS	\$50,050,000
TOTAL PROJECT CONTINGENCY	\$32,300,000
ASSESSED LIQUIDATED DAMAGES	\$20,000,000

CENTRAL TEXAS

Regional Mobility Authority


REMAINING PROJECT CONTINGENCY \$2,250,000

Executive Director's ReportC. Update on 290E PhaseIII Proposal

Agenda Item #16C

Mike Heiligenstein, Executive Director


February 22, 2017



Executive Session

Agenda Items #17-19

February 22, 2017



Regional Mobility Authority



February 22, 2017



Adjourn Meeting

Agenda Item #20

February 22, 2017



Regional Mobility Authority

